

MetaTrader 4 USER GUIDE



1. Installing MetaTrader 4	p.3
2. Using MetaTrader 4	in the
3. Charts	가는 것은 것은 것은 것은 것은 것을
4. Trading Operations	e he he he he he he h e he he he he
Market Orders	그는 것 같은 것 같은 것 못 같은 것 같은 것 같은 것
Pending Orders	p.19
Modifying and Closing a Position	and an an an an 🚍 an an an an an a



Installing MetaTrader 4

Once you have downloaded the MT4 executable program and saved this to your desktop, installation is fast and simple.

1. Double-click the Metatrader exe file to install. This follows the same method for installing any Windows program.

2. Click the Next button after reading the notification message:



3. You now need to click the box marked "Yes, I agree with all the terms of this license agreement". Once that has been clicked, you can then proceed by clicking the **Next** button.



◄ Summary

FXCC - MetaTrader 4 Setup (32 bit)		I
FX CENTRAL CLEARING		
METAQUOTES SOF Trading Terminal End-Use		-
Please read carefully the terms and conditio some of the definitions set out in paragraph		
covers all Your use of Trading Terminal from been installed, by You or by third parties. Yo	tween MetaQuotes Software Corp. and You, any computers where Trading Terminal has ou can accept this Agreement by clicking on llar buttons or links as may be designated by	
Your agreement with MetaQuotes Software (as defined below). The Additional Terms sh and policies set out in the current Agreemen		
Yes, I agree with all terms of this license and terms of this license.	agreement	
FX Central Clearing Ltd.	CBack Next> C	ancel
	< Back Next > C	ancel

4. Select the correct installation folder on your computer, the click the **Next** button:

💐 FXCC - MetaTrader 4	Setup (32 bit)			×
FX CENTRA				
Select the destination fold different location, click Bro			taTrader 4. Ti	o install to a
Installation folder:	C:\Program Files\FX	CC - MetaTrader 4	1	Browse
Select the Start Menu prop Program group:	gram group in which y		p to create th	ne shortcuts.
Select the additional tasks	you would like Setup	to perform while ir	nstalling.	
	🔽 Create a desktop	shortcut		
	🔽 Launch program a	after successful in:	stallation	
FX Central Clearing Ltd		~	·	
		< Back	Next >	Cancel





◄ Summary

5. As the program is being installed on your computer, the installation progress bar will fill.

🂐 FXCC - 🕨	etaTrader 4 Setup (32 bit)			X
	EXCC		(
-	FX CENTRAL CLEARING		<u> </u>	
Installatio	n progress (32 bit)			
1	Select best access point: 4.cdn.	metaquotes.net		
1	Download files			
			-	14942 Kb
1	Create directories			
1	Extract files			
1	Create program group			
1	Configuring			
Installation	successfully completed. Click the	"Finish" button to exit		
— FX Central	Clearing Ltd			
		< Back	Finish	Cancel

6. Then press the **Finish** button.





Using MetaTrader 4

The opening screen of your FXCC MetaTrader 4 platform will look like the image below.



- Main menu (access to the program menu and settings);
- Toolbars (quick access to the program features and settings);
- "Market Watch" window (real-time quotes for the specified instruments);
- "Navigator" window (quick access to all your accounts, indicators, expert advisors);
- "Chart" window;

• **"Terminal"** window (quick access to the trading and account history, list of open positions and placed orders, client terminal log-file and internal mailbox).



The Market Watch Window

Market Watch can be activated through a variety of routes:

- Ctrl+M key combination
- View->Market Watch menu sequence
- The button from the "Standard" toolbar:



Right click the mouse button on the "Market Watch" window to open the context menu:

₩ 300032: FXCC · ₩ File View In	- Met sert	taTrader 4 - De Charts Tools	e <mark>mo Acc</mark> Windo	
🗛 - 🔁 - 🐼	🔂 🔲 🖯	📑 I	New Order	
▶ + ·		/ 10 =	AT	***
Market Watch: 09:51	:51			×
Symbol		Bid		Ask 🔺
USDCHF		0.91119		0.91125
GBPUSD		1.60703	-	1.60708
🛧 EURUSD		1 35064		1 35066
🚸 USDJPY	8	New Order	F9	88.614
USDCAD	E.	Chart Window		04483
AUDUSD	200	Tick Chart	Space	95144
✤ EURGBP	- Constant			84041
EURAUD		Hide	Delete	41969
		Hide All		23073 💌
Symbols Tick Ch		Show All		
Navigator		Symbols		×
Force I		milan		
🕖 Fractal		Sets		
🕖 Gator (High/Low		
- 🕖 Ichimol		A4248306335		
- 🖅 Macd		Time		
🕑 Market	*	Auto Arrange		
🕑 Momer	•	Grid		
- 🕑 Money	-	Desce Dire	F10	
	Concerning of	Popup Prices	F10	
		age of Oscillator		
Common Favori		Volume		
×		1		

• New Order - opens a dialog window to open/close a position or to place a new trade;

• Chart Window - opens the chart of a currency pair

• Tick Chart - displays the tick chart for the selected instrument;

• **Hide** - removes the selected symbol from the list in the "Market Watch" window;

• Hide All - removes all symbols from the list in the "Market Watch" window which are not in use (if you have open positions or charts, corresponding symbols will not be removed);

• Show All - displays all available symbols in the "Market Watch" window;

• Symbols - opens a window to hide/show the selected instruments;





• Sets - saves/adjusts/deletes any custom settings for the "Market Watch" window;

• **High/Low** - shows/hides columns with the highest and lowest prices for each instrument;

- Time displays the latest quote for each instrument;
- Grid hides/displays gridlines in the "Market Watch" window;
- **Popup Prices** opens a popup window which contains real time quotes for your selected instrument.

Charts

In MetaTrader 4, you can view as many charts as you wish on one screen. These charts can be for any instrument and any time period. MetaTrader 4 includes the following chart types:

Line Chart. Horizontal axis displays the various time periods, vertical axis displays the prices.





Bar Chart. Each bar on the chart displays a high price (top), a low price (bottom), an opening price (horizontal line left) and a closing price (horizontal line right) over the selected time period.



Candlesticks. These charts are formatted the same way as Bar Charts and display the same information. High, Low, opening and closing prices over the selected time period.



MetaTrader4 USER GUIDE

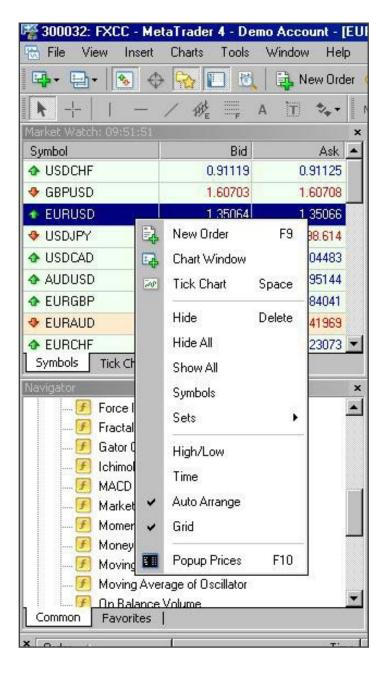




In MetaTrader 4 Bar and Candle charts follow the same nomenclature:

High Point is the highest Bid price for selected time period Low Point is the lowest Bid price for the selected time period Opening Price is the first quoted Bid for the time period Closing Price is the last quoted Bid for the time period

In order to create a new chart for any instrument right click on the "Market Watch" window, then select the **Chart window** item from the context menu:







Currency pairs can be added onto vacant chart windows simply by dragging and dropping.

Chart period - the period of time corresponding to each bar or candle. Creating a 5 minute Bar Chart for example will display bars with price information over a 5 minute period.

MetaTrader 4 supports the following time periods:

- M1 1 minute
- M5 5 minutes
- M15 15 minutes
- M30 30 minutes
- H1 1 hour
- H4 4 hours
- D1 1 Day
- W1 1 Week
- MN 1 Month

Right click anywhere on the chart to bring up the context menu to get access to the chart settings:

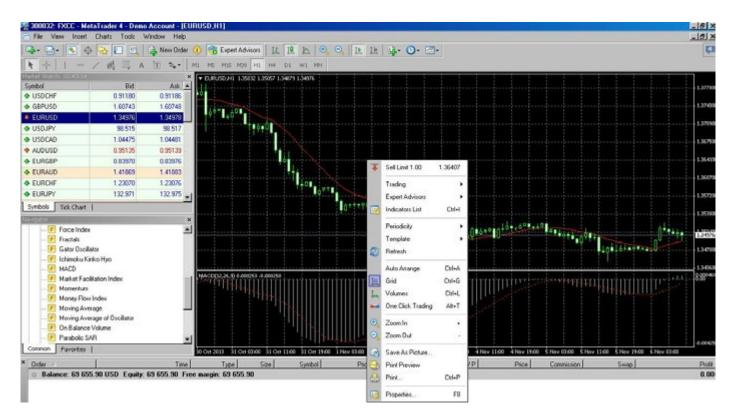
M5 M15 M30

M1

H4

H1

D1 W1 MN





◀	Su	mm	ary
---	----	----	-----

Ŧ	Sell Limit 1.00	1.36883				·	
	Trading	•					
	Expert Advisors	•					
	Indicators List	Ctrl+l					
	Periodicity	•	M1	I Mir	iute (N	41)	
	Template	•	MS	5 Mir	iutes (M5)	
2	Refresh		M15	15 M	inutes	(M15)	
	Auto Arrange	Utrl+A	MBO	30 M	inutes	(M30)	
1	Grid	Ctrl+G	111	1 Ho	ur (H1)	
L	Volumes	Ctrl+L	H4	4 Ho	urs (H	4)	
-	One Click Trading	Alt+T	D1	Daily	(D1)		
~			W1	Weel	kly (W	'1)	
•	Zoom In	+	MN	Mont	hly (M	Nì	
Q	Zoom Out			11.		ł	÷
6	Save As Picture		1. 4 ¹²				
-	Print Preview						
	Print	Ctrl+P	Nov	03:00	4 No	v 11:00	41
•	Properties	F8		Τ/	P		F

• Choose **Periodicity** and select a time period from the drop down

• Select **Refresh** item if an error occurs. Any missing data will be accessed from the server and will appear on the chart;

• Select **Grid** if you wish to hide/unhide gridlines on the chart;

• Select Volumes in order to show/hide tick volume

• Zoom in / Zoom out will help you to modify chart measures.

• Save as picture... will save the chart as a gif or bmp image file;

Properties... (or the F8 button) allows you to personalize your chart settings. The "Color" tab displays all the options for chart color settings.





Other settings can be changed in the "Common" tab of the Properties dialog.

🗌 Offline chart	C Bar chart
Chart on foreground	 Candlesticks
🗖 Chart shift	C Line chart
Chart autoscroll Scale fix One to One	Show OHLC
🗖 Scale fix	☑ Show grid
1.38030 Fixed maximum	Show volumes
1.34330 Fixed minimum	Show object descriptions

Other available options:

- Offline chart the chart is not being automatically updated.
- Chart shift used for moving the current chart inside the chart window.
- Chart auto-scroll scrolls the current chart to the left of the chart window as new quotes arrive in the system.

Trading Operations

Opening a position

Opening the "Order" window can be done in a variety of ways:

• By right clicking on the "Market Watch" window or on the "Trade" tab of the "Terminal" window and select **New order** from the available menu

• pressing the **F9** button



- using the Tools -> New order menu sequence
- right clicking on the chart window and select Trading -> New Order from the context menu
- double clicking on the currency pair in the "Market Watch" window

MetaTrader 4 "Order" window:

R. Photometry and the second strength	taTrader 4 - Demo	participation and the participation of the particip	NUSID, NYI										X
The Vew Incer	and the second s	New Order	Contraction of the local states	Addison TE	10 10 0 0	E E D.	0.0						-161×1
1						VIII 12 100.	0.0						(c)
k + 1 -	/ the in A	0 2.	HI MS MIS	M30 H1 H4	DI WI MN								
Martin Washington Inc.		*	· EURUSD,HI	13602 13667 13	4179 1.34973								1.37900
Symbol USDCHF	8 d	Ask	1										1.0000
GBPUSD	1.60780	1.60783	- distin	ider									137400
EURUSD	1.34973	1.34976	10°	luci -									
USDJPY	90.520	98.531		EURUSD			Symbol:	EURUSD, Euro v	is US Dollar		•		1.37640
USDCAD	1.04476	1.04491				T.SHOT	Volume:	E1.00	*				1.36650
						100000			-				1.30000
 AUDUSD 	0.95128	0.95134			AA	1.34970	Stop Loss:	0.0000	1 1	ake Profit:	0.00000 🚍		
EURG8P	0.83948	0.83951			. INTU	and the second	Comment:						
◆ EURAUD	1.41875	1.41890				1.34966	Turner	Market Executio					
EURCHF Symbols Tek.Chart	1.23099	1.23101				13462	. West.	house coscoo	n		-		1.35530
Syncos Hot Chart				. 1	1.		Market Execution	(1.255.30
Force Index Force Index ForceLais ForceLais ForceLais ForceLais ForceLais MALCD Market Facil Money New Money New Money New Money New Money New Money New	nko Hyo Itation Index Index	_	MacPilly	V	ч 	13483 13494 13494 13494 13493 13495		by Market	73 / 1.3	Buy by Marke			1.3482 1.3482 - 1.34740 - 1.34860 8,880465
1 On Relation		×			111+11+	Language Street Street Street Street	41 Mainten						0.004253
Common Favorites			30 0 0 2013 3	Oct 03:00 31 Oct 1	11.00 31.Oct 19.00 1	Nov 03:00 1 Nov 11:00	1 Nov 19:00 4 N	ov 03:00 4 Nov 11	100 4 Nov 19:00	5 Nov 03:00 5 N	w 11.00 \$ Nov 13:0	0 6 Nov 03:00	
* Order /		Time	Type		Symbol	Price	S/L	T/P	Price	Commission	Swap		Profit
Balance: 69 659 Trade Account His					Journal								0.00
For Help, press F1					De	lad						1800/0	OKb

MetaTrader 4 supports two methods of opening trades: "Instant Execution" and "Pending Order".

Instant Execution does not need to request price quotes. Trades entered with Instant Execution go to the market at the current prices. Trades are executed via the Buy or Sell buttons.

Details of your trades can be changed via the available menus in the Order window.

• Symbol - currency pair you wish to trade





- Volume number of lots you wish to trade
- Stop Loss where you wish your stop loss to trigger
- Take Profit where you wish your take profit to trigger
- Comment notes you can enter to identify particular trades

USUIPY 90.525 90.526 90.526 90.526 90.526 90.526 90.526 90.526 90.526 90.526 90.526 90.526 90.526 90.526 90.526 90.526 90.526 90.526 90.526 90.52 9	Image: Provide the second s													
webd Big Ait USDOHF 091134 091134 091134 USDOHF 160709 1.60709 1.60709 USDOHF 091134 091134 091134 CURUSD 1.60709 1.60709 1.60709 USDOLO 1.60709 1.60709 1.60709 USDOLO 1.0477 1.04477 1.04477 AUDUSD 0.95946 0.95149 0.00000 # 1.3469 CURAUD 1.41682 1.41689 0.00000 # 1.3469 CURAUD 1.41682 1.41699 0.00000 # 1.3469 CURAUD 1.41682 1.41699 0.00000 # 1.3469 Curau Take Profit: 0.00000 # 0.00000 # 0.00000 # Curau Take Profit: 0.00000 # 0.00000 # 0.00000 # Curau Take Profit: 0.00000 # 0.00000 # 0.00000 # Curau Take Profit: 0.00000 # 0.00000 # 0.00000 # Curau Take Profit: 0.00000 # 1.3469 0.00000 # 1.35003 Curau	No. Etil Addity No. Etil Addity No. Etil Addity SDCUFF Office District District SDCUFF Office District District District SDCUFF Office District District <thdistrict< th=""> <thdistrict< th=""> <th< th=""><th>211 -</th><th></th><th>\lambda New Order 🕕</th><th>Expert Adv</th><th>isors 11</th><th>1 1 0</th><th>O IF IF</th><th>♦ O ⊡.</th><th></th><th></th><th></th><th></th><th></th></th<></thdistrict<></thdistrict<>	211 -		\lambda New Order 🕕	Expert Adv	isors 11	1 1 0	O IF IF	♦ O ⊡.					
metod Bid Auk 0 USDCHF 0.91194 0.91194 0.91194 0 GBPUSO 1.60793 1.60793 1.60793 0 USDUPY 90.525 90.526 90.526 0 USDUPY 90.526 0.95146 0.95149 0 USDUPY 90.526 0.95145 0.95052 0 USDUP 90.526 0.95145 0.95052 0 USDUP 90.526 0.95145 0.90000 0 UDOH 1.29113 1.29117 0.00000 1 Autors 1.3498 1.3498 0 UDOH 1.29113 1.29117 0.00000 9 Excitation 1.3498 1.3498 0 Fractala 1.3498 1.3498 0 Fractala 1.3491 1.3498 0 MADD MADD MADD 9 MADD Math Focilistion Indes 1.3498 0 Money Flow Indes 1.3494 0 Money Rewindes 1.3494	Notest Red Add SDCHF 0.91134 0.91139 0.91139 SUSD 1.50000 1.50000 1.50000 Image: State of the second sec		/ # = A	10 ta - MI I	HS HIS MOO	H1 H4 1	DI WI MN							
USDCHF 0.91194 <th0.91194< th=""> <th0.91194< th=""> <th0.< th=""><th>SOCHE 01154 01199 BPUSD 1.6078 1.6078 1.6078 BPUSD 1.6078 1.6078 1.6078 SULP 0.0000 1.5000 1.5000 SULP 0.0000 1.5000 SULP 0.0000 1.5000 JULSD 0.95146 0.55149 JRIGEP 0.8595 0.55955 JRAUD 1.41982 1.41989 1.41982 1.41989 1.41989 Proce Indes 1.34957 Proce Indes 1.34951 Proce Indes</th><th>CAN AND DO AND A</th><th></th><th>the second se</th><th>URUSD,HI 135</th><th>132 1.35057 1.3-</th><th>4079 1.35003</th><th></th><th></th><th></th><th></th><th></th><th></th><th></th></th0.<></th0.91194<></th0.91194<>	SOCHE 01154 01199 BPUSD 1.6078 1.6078 1.6078 BPUSD 1.6078 1.6078 1.6078 SULP 0.0000 1.5000 1.5000 SULP 0.0000 1.5000 SULP 0.0000 1.5000 JULSD 0.95146 0.55149 JRIGEP 0.8595 0.55955 JRAUD 1.41982 1.41989 1.41982 1.41989 1.41989 Proce Indes 1.34957 Proce Indes 1.34951 Proce Indes	CAN AND DO AND A		the second se	URUSD,HI 135	132 1.35057 1.3-	4079 1.35003							
GBPUSD 1.6078 1.6078 1.6078 1.6078 LUFUUSD 1.35003 1.35003 1.5000 9.555 9.552 USDCAD 1.0447 1.0447 Values 1.00 Values 1.00 USDCAD 1.0447 1.0447 Values 1.00 Values 0.0000 Take Profit: 0.0000 Take Profit:<	BPUSD 1.6078 1.6078 1.6078 1.6078 JUSD 1.2000 1.2000 1.2000 1.2000 SDUP' 90.535 90.530 90.531 JUSD 0.05146 0.51143 1.0100 90.0000 JUSD 0.055146 0.55143 0.0000 Take Profit: 0.0000 JUSD 0.055146 0.55143 0.0000 Take Profit: 0.0000 90.0000 JUSD 1.41892 1.41893 1.2011 1.2111 1.2117 0.0000 90.0000													
EURIDISD 1.2000 1.200	Integer 1.35000 1.35000 DDLAD 1.04471 1.04471 JDUSD 0.95146 0.95143 JBGEP 0.83955 0.00000 JBAUD 1.41882 1.41888 JPOH 1.23113 1.23117 JPOH 1.23113 1.23117 JPOH 1.23113 1.23117 JPOH 1.23113 1.23117 JPOH Kalobe 1.3495 JPOH 1.23113 1.23117 JPOH Kalobe 1.3495 JPOH 1.23113 1.23117 JPOH Kalobe 1.3495				Dider									
USDUPY 98.55 98.53 USDCAD 1.94471 1.0477 AUDUSD 0.55145 0.55145 0.55145 EURIGEP 0.85552 0.85365 EURIGEP 0.85552 0.85365 EURIGEP 0.85552 0.85365 EURIGEP 0.85552 0.85365 EURIGEP 1.22113 1.23117 # retok to the sector of t	Study 98 525 98 526 </td <td></td> <td></td> <td>and the second se</td> <td></td>			and the second se										
ALDUSD 0 50145 0 55145 EURGBP 0 83952 0 83955 EURGBP 0 83952 0 83955 EUROUT 1,2113 1,2117 = model Tak Chart	J0050 0.9516 0.55149 JB6BP 0.83852 0.83855 JRAUD 1.41982 1.41982 JA100 1.41982 1.41983 JA101 1.41982 1.41983 JA101 1.41982 1.41982 JA101 1.41982 1.41983 JA101 1.41982 1.41982 JA101 1.41982 1.41983 JA101 1.41982 1.41982 JA101 1.41985 1.41982 JA101 1.41985 1.41985 JA101 1.41985 1.41985 JA101 1.41985 1.41985 JA101 1.41985 1.41985 Money Nowladesage Movin	and a state of the			EUP.	riip		Distant International Contraction	Sym	bol: EURUSD, EU	ro vs US Dollar			
EURGEP 0.83952 0.83955 EURAUD 1.41982 1.41982 EUROP# 1.20113 1.20117 mode Tack Chart 1.3495 Commert: Type: P Fact Clart P Fact Clart <td< td=""><td>JRGBP 0.83982 0.83985 0.83985 JRAUD 1.41882 1.41898 JROF Tac Net 1.3496 1.3496 JROK Tac Net 1.3496 P Force Index 1.3496 P Force Index 1.3495 P Force Index 1.3495 P Force Index 1.3495 P Force Index 1.3495 P Gase OxeBace 1.3495 P Macto 1.3495 P Money Flow Index 1.3495 P Money Average of Ducilator 1.3495 P Money Flow Index 1.3495 P Money Flow Index 1.3495 P Money Average of Ducilator</td><td>USDCAD</td><td>1.04471</td><td>1.04477</td><td></td><td></td><td>jan jan ja</td><td>and the second</td><td>Volu</td><td>me: 1.00</td><td>*</td><td></td><td></td><td></td></td<>	JRGBP 0.83982 0.83985 0.83985 JRAUD 1.41882 1.41898 JROF Tac Net 1.3496 1.3496 JROK Tac Net 1.3496 P Force Index 1.3496 P Force Index 1.3495 P Force Index 1.3495 P Force Index 1.3495 P Force Index 1.3495 P Gase OxeBace 1.3495 P Macto 1.3495 P Money Flow Index 1.3495 P Money Average of Ducilator 1.3495 P Money Flow Index 1.3495 P Money Flow Index 1.3495 P Money Average of Ducilator	USDCAD	1.04471	1.04477			jan jan ja	and the second	Volu	me: 1.00	*			
EURGEP 0.83962 0.83965 Comment: Comment: <th< td=""><td>JRGBP 08355 08355 JRAUD 1.41982 1.4199 JRCHF 1.23113 1.23117 # bols Tick Cheet I P Fronce Index P Fronce In</td><td>AUDUSD</td><td>0.95146</td><td>0.95149</td><td></td><td></td><td></td><td></td><td>Secto</td><td></td><td></td><td>ala Drofer</td><td>0.00000.44</td><td></td></th<>	JRGBP 08355 08355 JRAUD 1.41982 1.4199 JRCHF 1.23113 1.23117 # bols Tick Cheet I P Fronce Index P Fronce In	AUDUSD	0.95146	0.95149					Secto			ala Drofer	0.00000.44	
EURADO 1.41982 1.41988 EUROHF 1.23113 1.23117 mode Tisk-Chart 1.3495 Factula 1.3495 Factula 1.3495 Factula 1.3495 Factula 1.3495 Galor Oxollator 1.3495 MACD 1.3495 MACD 1.3495 Market Facilitation Indes 1.3495 Monenham 1.3496 Monenham 1.3496 Monenham 1.3496 You can print out this information by pressing "Print" button.	IRAUD 1.41882 1.41882 1.41882 JROHF 1.23113 1.23117 I ISCOME ISCOME ISCOME ISCOME	EURGBP	0.83962	0.83965			S.	1.3499			···· - ·	as rion 1		
mbok Tak Chart // Force Index // // // // // // // // // // // // //	JRCHP 1 23113 1 23117 * bols Tick Cheet	EURAUD	1.41882	1.41898				1.3499	Comme	int:				
Accelerence of the second	Active 1	EURCHF	1,23113	1.23117 -			d		Ту	pe: Market Exec	itian.		17.	
Force Index Force Force Index Force	Force Index Force	mbols Tick Chart					1	1.3496	Order Event	00				····
C Force Index Force	P Fractale P	and the second sec		ж.			1	1.340					-	
Process P	Concerning Average of Oscillator Moving Average of Oscillator	- Force Index			41296 5	1 I.a.	4 1			72041290 se		SD at 1.3500	13	- 1-0-5444-0
Chineku Kako Myo Chin	Cost O Diciliator Cost O Diciliator Cost O Diciliator Cost O Diciliator Money Raw Index P Money Raw Index P Money Raw Index Diciliator P Money Raw Index Di					A	M.	1.34%			successful			mili
ACD INMACD Monentum Momentum Money Flow Index	Autor of the second secon		and a second			AP	1.0							
Addict Facilitation Index Momentum Momentum Money Flow Index Idex Id	P Market Facilitation Index P Momentum Momentum Money Now Index Determine Money Row Index Determine		iko Hyo		and the second	Jul		1.34%	•					
Momentum Nou can print out this information by pressing "Print" button.	Momentum Norwy Row Index Noving Average			- MA	202.2	9.9		1349						minnin
Money Flow Index 134940 You can print out this Information by pressing "Print" button.	P Money Row Index Develop Row Index		ration Index			1			-	OK		Print		Harry Contraction
	P Moving Average 13441 P Moving Average of Oscillator P Do Releaser Volume Yourg		loder	_	1			1.3494	· · · · · ·	ou can print out thi	s information by pre	ssing "Print" button	-31	
	- 19 Moving Avenage of Oscillator					4 10		13494						
- 7 Moving Average of Oscillator					Beau									
			Volume	2			111111	ALL AND DESCRIPTION OF	and the second					
50 Cr 2012 31 Cr 03:00 31 Cr 13:00 31 Cr 13:00 31 Cr 13:00 31 We 03:00 416e 13:00 416e 03:00 416e 13:00 416e 13:00 516e 03:00 516e 13:00 516e 1	10 Cdr 2013 31 Cdr 1900 31 Cdr 1900 1 New 0300 1 New 1900 4 New 0300 4 New 0300 5 New 03	mmon Favorites		30.0	t 2013 31 Oct 1	03:00 31 Oct 1	1.00 31 Oct 19:00	1 Nov 03:00 1 Nov 1	100 1 Nov 19.00	4 Nov 03:00 4 Nov	11:00 4 Nov 19:00	\$ Nov 03:00 \$ No	v 11:00 5 Nov 13	100 6 Nov 03:00
		Inder /	1	Time	Type	Size	Symbol	Price	S/L	T/P	Price	Commission	Swap	
Inter inter symbol Pitter 574, 17P Pitter Lommision Swep	Ver I me Type Size Symbol Price S7L T7P Price Commission Swap	2641296	20	13.11.06 10.49	sel	1.00	eurusd	1.35003	0.00000	0.00000	1.35006	-15.00	0.00	2
		Dider /		Time	Type	Size 1.00	Symbol eurusd	Price 1.35003	S/L	T/P	Price	Commission	Swap	5
			~											-
									0.0000	0.0000	1.35006	15.00	0.00	
2641296 2013.11.06.10.49 sell 1.00 evrual 1.35003 0.00000 0.00000 1.35006 415.00 0.00	2641296 2013.11.06.10.49 sell 1.00 evusd 1.35003 0.00000 0.00000 1.35006 15.00 0.00 -3	Balance: 69 655	90 USD Equity: 1	59 637.90 Margin: 4	450.01 Free	margin: 691	187.89 Margin k	evel: 15474.752						-1
2641296 2013.11.06.10.49 set 1.00 eurord 1.35003 0.00000 0.00000 1.35006 45.00 0.00	2641296 201311.0610.49 rel 1.00 evrusd 1.35003 0.00000 0.00000 1.35006 15.00 0.00 -3													
	2641296 201311.0610.49 rel 1.00 evrusd 1.35003 0.00000 0.00000 1.35006 15.00 0.00 -3													
2641296 2013.11.0610.49 ref 1.00 evruid 1.35003 0.00000 0.00000 1.35006 15.00 0.00	2641296 201311.0610.49 rel 1.00 evrusd 1.35003 0.00000 0.00000 1.35006 15.00 0.00 -3													
2 2641296 2013.11.06 10.49 ref 1.00 eurord 1.35003 0.00000 0.00000 1.35006 15.00 0.00	2641296 201311.0610.49 rel 1.00 evrusd 1.35003 0.00000 0.00000 1.35006 15.00 0.00 -3	0.000	1022	- 28 - 04 - 28 - 28	0.0	223								
2641296 2013.11.0610.49 ref 1.00 evruid 1.35003 0.00000 0.00000 1.35006 15.00 0.00	2641296 201311.0610.49 rel 1.00 evrusd 1.35003 0.00000 0.00000 1.35006 15.00 0.00 -3	Trade Account Hist	tory News Aler	ts Mailbox Signa	is Code Bas	e Experts	Journal							

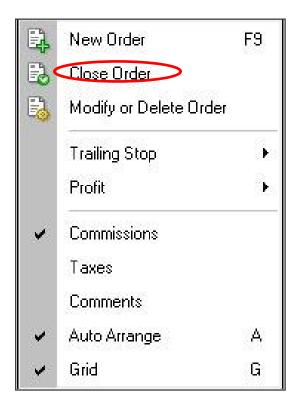
The new position will now be listed in the "Trade" tab of the "Terminal" window.

Closing a position

To close a position, highlight the trade in the "Trade" tab of the "Terminal" window and right click to bring up the applicable menu options.



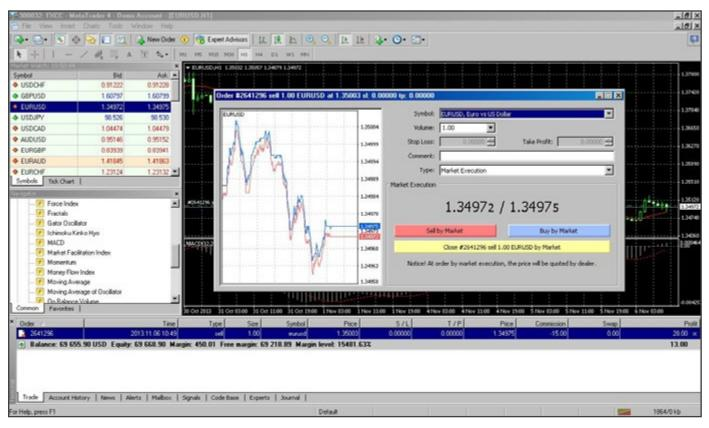




From here select **Close order.** Double clicking on the open position in the "Trade" tab of the "Terminal" window has the same result.

The "Order #" window appears and clicking the Yellow button closes the trade at the price displayed on the button as shown in the image below.





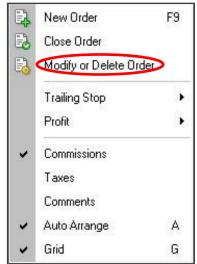
Place/Modify/delete Stop Loss & Take Profit Orders

Stop Loss - closes an open position at a pre-defined level, in order to minimize trade losses if the market moves against your trade.

Take Profit - closes an open position at a pre-defined level in order to take profit when the market moves in the direction of your trades.

Using Stop Loss and Take Profit orders serves as an extra level of risk and money management. Once the markets reach your pre-defined levels of loss or profit, open positions are closed automatically.

Money management plays a significant role in trading success and the prudent use of Stop and Profit orders plays a fundamental part in managing both risk and profit within MetaTrader 4.





Modifying Stop Loss and Take Profit order can be done via the Trade tab:

Right clicking on the open position or on the pending order in the "Trade" tab of the "Terminal" window and selecting **Modify or delete order** brings up the Modify Order dialog:

Fig. View Inset Dista Tools Window Help		_@X
	xperi Advisors 12, 19, 25, 10, 10, 12, 12, 12, 13, 10, 10, 10, 10, 10, 10, 10, 10, 10, 10	Q
	RIS MOD HIL HH DI WI HHH	
	13686113681136640136861	137900
Symbol Bid Ask 🔺		
◆ USDCHF 0.91175 0.91178		137620
◆ GBPUSD 1.60864 1.60870	Order #2641317 sell 0.01 EURUSD at 1.35061 st. 0.00000 tp: 0.00000	1.37260
+ EURUSD 1.35050 1.35052	Symbol: ELEUSD, Early US Dollar	
◆ USDJPY 98.546 98.540		1.36990
USDCAD 1.04472 1.04475	1.560% Volume: 0.01	1,36530
✿ AUDUSD 0.95186 0.95188	1.36872 Stop Loss: 0.00000 🛨 Take Profit: 0.00000 🛨	1.465.00
◆ EURG8P 0.83952 0.83954	A Connect	1.36170
EURAUD 1.41873 1.41888 EUROHF 1.23129 1.23136	Type: Modify Order	
© EURCHF 123129 1.23136	1.000	1.35910
Internet and a second a	Modfy Order	13540
Correlater (1)	Day 1,35012 Level 1 v points Level 1 v points	
Fractals	1.35053 Copy as: 1.35053 Copy as: 1.35053	135350
- 🕖 Gator Oscillator	Cupy m. 1.0000 Cupy m. 1.0000	1.34220
- 🛃 Ichimoku Kinko Hyo	1.35555 Stop Less: 0.00000 🛃 Take Profit: 0.00000 🛃	
MACD	(1997) Policy of the second community of the second co	134960
Market Facilitation Index Momentum		177-111.L. 1.005-
Money Row Index	1.3504) Stop Loss or Take Profit you set must differ from market price by at least 1 pips.	and the second second
Moving Average	1,5046	
- 7 Moving Average of Oscillator		
Con Roberce Volume		0.00-05
Common Favorites 31.0xt 2013	31 Oct 04:00 31 Oct 12:00 31 Oct 20:00 3 Nov 04:00 5 Nov 12:00 5 Nov 20:00 4 Nov 04:00 4 Nov 12:00 5 Nov 20:00 5 Nov 12:00 5 Nov 20:00	6 Nov 04:00
	Type Size Symbol Price S/L T/P Price Commission Swap	Profit
2641317 2013.11.06 10.57	sel 0.01 event 1.35061 0.00000 0.00000 1.35052 -0.15 0.00	0.09 ×
• Balance: 69 678.90 USD Equity: 69 678.84 Margin: 4.50	Free margie: 69 674.34 Margin level: 1547719.332	-0.06
10 million (1997)		
Trade Account History News Alerts Malbox Signals	Code Base Experts Journal	
For Help, press F1	Default 2013.11.04 10.00 0.1.34959 H.1.35131 L.1.34887 C.1.35098 V.5732	2215/1 kb

In the Modify Order dialog, the Symbol and Volume settings cannot be changed. The order Type, defaults to Modify Order.

Setting the desired Stop Loss and Take Profit levels from the drop-downs, applies these levels to the opening price of your trade. The Copy As buttons display the price your Stop Loss and Take Profit levels will be set as. Clicking the Copy As button for either order, sets the Stop Loss or Take Profit levels and depending on which type of order you are setting, copies the price to the Modify button.



8	New Order	F9		
8	Close Order		1	T I I I I I I I I I I I I I I I I I I I
6	Modify or Delete Order		- 2	
	Trailing Stop	•		Delete All
	Profit	•	~	None
~	Commissions			15 points
	Taxes			20 points
	Comments			25 points
•	Auto Arrange	Α		30 points
*	Grid	G		35 points
0	.00000	32		40 points
				45 points
				50 points
				Custom

Pressing the Modify button, modifies your order.

MetaTrader 4 can also place Trailing Stop orders. These are used to adjust your Stop Loss and Take Profit orders as the market fluctuates.

This type of order can be used to protect and maximize profits and also minimize potential losses on your trades.

In order to place a trailing stop, highlight the open position in the "Trade" tab of the "Terminal" window and right click to open the context menu.

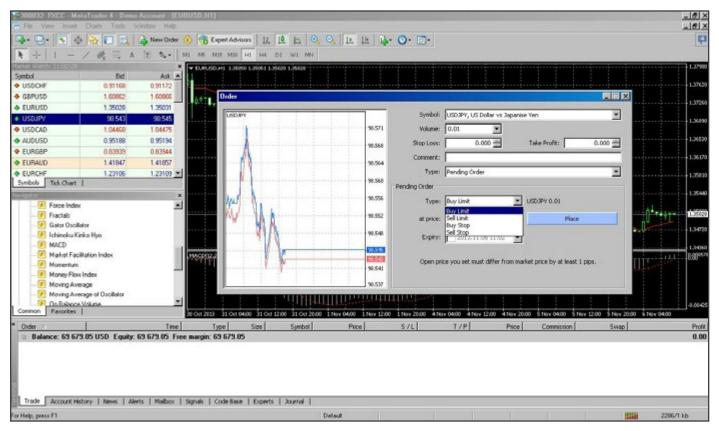
Pending Orders

A Pending Order is use to open a position when prices reach a pre-defined level.

There are four types of pending orders:

- **Buy Stop** an order to open a Buy position at a price higher than the current price level
- **Sell Stop** an order to open a Sell position at a price lower than the current price level
- **Buy Limit** an order to open a Buy position at a lower price than the current price level
- Sell Limit an order to open a Sell position at a price higher than the current price level





Pending Orders can be placed in a variety of methods:

- right clicking on the "Market Watch" window or on the "Trade" tab of the "Terminal" window and selecting **New order**
- pressing the F9 button
- using the **Tools -> New order** dialog
- right clicking on the chart window and selecting **Trading -> New Order** from the dialog
- double clicking on the currency pair in the "Market Watch" window

Pending orders can then be placed by selecting Pending Order from the menu items.

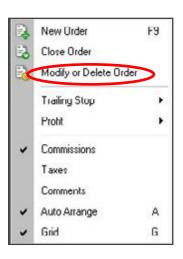
The following options may be changed in this window as well:

- Symbol currency pair
- Volume transaction size in lots
- Stop Loss Stop Loss order level



- Take Profit Take Profit order level
- Comment any comments for the particular order
- Type the type of pending order: Buy Stop, Buy Limit, Sell Stop, Sell Limit
- At price pending order level
- **Expiry** this allows an expiry date to be set. If this option is selected, the order is valid until the particular date selected.

Once the order is confirmed (Place button) it appears in your "Trade" tab.



Modifying or deleting a Pending Order is similar to modifying any other order type.

Right clicking the order in your Trade tab brings up the modify order dialog.

The order can now be modified or deleted by using the Modify or Delete buttons in the dialog.

der #2641362 buy limit 0.0	1 EURUSD at 1.35006 sl:	l: 0.00000 tp: 0.00000	-0
EURUSD		Symbol: EURUSD, Euro vs US Dollar	v
IN .	1.35034	Volume: 0.01	
M - Mu	1.35031	Stop Loss: 0.00000 🚍 Take Profit: 0.000	000
VA	1.35028	Comment:	
	1.35025	Modify Order	
	1.35022	Price: 1.35006 Take Profit: 0.00000 Expiry: 2013.11.06 11:03	
	1.35016		
	1.35012	Open price you set must differ from market price by at least 1 pips.	
	1.35007		

CONTACT US



+357 25 870750 +357 25 025001



CLICK HERE to connect to our Live Chat



CLICK HERE to send us an email



